Semester 1 2024 Orientation

Welcome to the Bachelor of Journalism

With Richard Murray

10am, 15th February, 2024

Acknowledgment of **Country**

The University of Queensland (UQ) acknowledges the Traditional Owners and their custodianship of the lands on which we meet.

We pay our respects to their Ancestors and their descendants, who continue cultural and spiritual connections to Country.

We recognise their valuable contributions to Australian and global society.





What's happening today?

- 1. Welcome
- 2. Understanding your program structure
- 3. Preparing for your courses
- 4. Settling into university life



1. Welcome





Welcome to the BJ Program

Welcome everyone! Welcome to UQ, Welcome to the Bachelor of Journalism, and Welcome to the School of Communication and Arts.

I am Richard Murray, a Lecturer of Digital Journalism. I am also the Convenor of the Bachelor of Journalism Program.

I'm an experienced lecturer and journalist. I will be talking to you about some practical and theoretical aspects of journalism.



2. Understanding your program structure





Getting started with the BJ

- > The Bachelor of Journalism at UQ teaches you how to tell important and impactful stories.
- Discover where it could take you.
- > my.UQ is the go-to website.



my.UQ website

- > This is a good place to start and hopefully you've already stumbled on it by now.
- > my.UQ web page walks you through all you need to know.
- > The link is: https://my.uq.edu.au/starting-at-uq
- > my.UQ will guide you through everything.



BJ Program overview and requirements

BJ Program rules

- 3-year full-time program (or part-time equivalent)
- 48 units required to complete the program

The 48 units comprise:

- 24 units for all <u>BJ Core Courses</u>, and
- 8 units from BJ Flexible Core Courses, and
- 16 units from BJ Minors and/or General Elective Courses

NOTE: Selected courses must include at most 24 units at Level 1.



How you will learn



Lectures



Overseas study



Tutorials



>> Fieldwork



Work placements



Workshops



Your lecturers & tutors

- > You can call us by our first name.
- Contact us if you are having difficulty with course content or an assessment item.
- > Many of us have set consultation times but you can also email us.
- ➤ We are super busy (other courses, admin responsibilities, and research projects), so, be patient if it takes a day or two to receive a reply to your email.

3. Preparing for your courses





Planning your BJ program

- ➤ In Semester 1, 2024, you should enrol in the following courses:
 - COMU1120 (Connectivity and Culture) Semesters 1 & 2
 - COMU1140 (Multimedia) Semesters 1 & 2
 - JOUR1112 (Journalistic Investigation) -- Semester 1 only

*** Include -- <u>COMU1050 (Understanding the News)</u> -- from BJ Flexible Core Courses, in Semester 1, 2022, if it doesn't clash with your electives.



Planning your BJ program

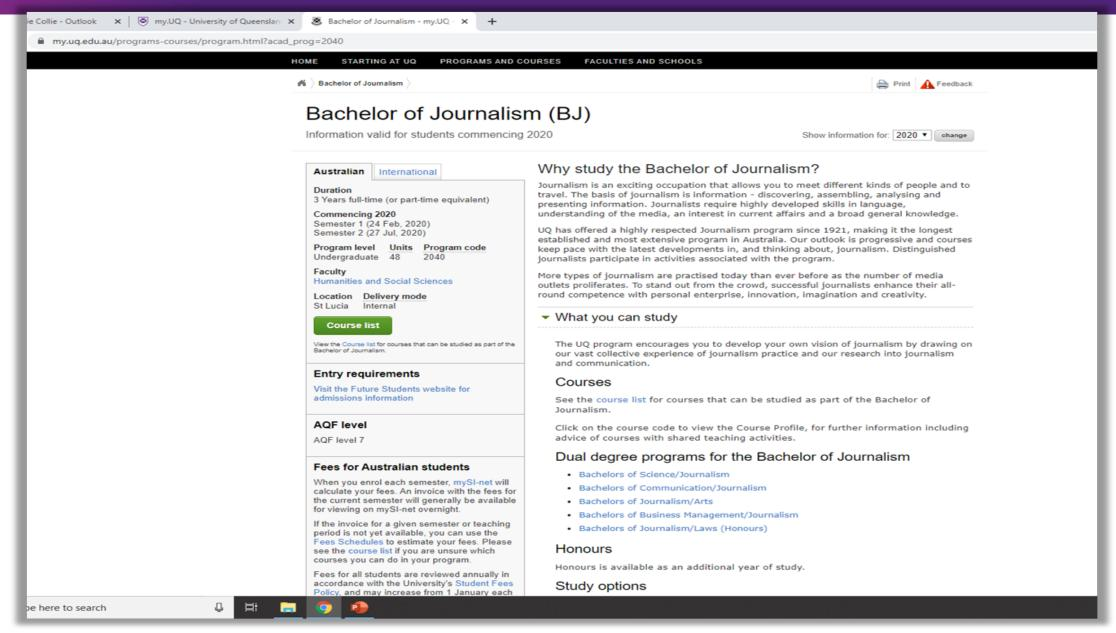
- > Stick to Level 1 courses in your first year (e.g., JOUR1710, COMU1120, etc.).
- ➤ In Semester 2, 2024 (make sure to enrol in:
 - JOUR1710 Journalistic Investigations Semester 2 only
 - COMU1140 Multimedia Semester 1 & 2
 - □ COMU1120 Media and Society Semester 1 & 2
 - □ COMU1130 Data and Society Semester 2 only



Level 1 courses in BJ Core Course List

- ➤ Plan to complete all Level 1 courses in the BJ Core Courses in your First Year. The Level 1 courses are:
 - JOUR1112 (Journalistic Narratives) Semester 1 only
 - □ COMU1120 (Media and Society) Semesters 1 & 2
 - □ COMU1140 (Multimedia) -- Semesters 1 & 2
 - □ COMU1130 (Connectivity and Culture) Semester 2 only
 - □ JOUR1710 (Journalistic Investigation) -- Semester 2 only







Dual Degree

- Dual degree in Journalism requires you to select courses from <u>BJ Core</u> <u>Courses</u> and the <u>BJ Flexible Core Courses</u> only.
- > You need 64 units to complete your dual degree program.
- ➤ You need to complete 32 units in Journalism and 32 units in another degree program (e.g., Arts or Communication).

The BJ component courses should be selected as follows:

- **□** 24 units from the BJ Core Courses.
- 8 units from the BJ Flexible Core Courses.

☐ Follow your Dual Degree Planner.



Dual Degree

- > Dual degree programs for the Bachelor of Journalism are:
 - Bachelors of Journalism / Arts
 - Bachelors of Business Management / Journalism
 - Bachelors of Communication / Journalism
 - Bachelors of Science / Journalism
 - Bachelors of Journalism / Laws (Honours)

MaPS

Media and Production Support





WORKSHOPS

TWO HOUR INTENSIVES

GEAR

FREE LOANS AND FACILITIES

SUPPORT

WHEN YOU NEED IT

VIDEO PRODUCTION

You'll learn the basics of shot design, framing, camera handling & audio capture

VIDEO EDITING

The basics skills needed to get around Adobe Premiere Pro

AUDIO PRODUCTION AND EDITING

Audio recording techniques with hand held audio recorders and audio editing in Adobe Audition

WEBSITE DESIGN

How to create an online portfolio using WordPress

PHOTOGRAPHY

Take your understanding of your camera to the next level. It's time to discover Manual Mode!

PHOTOSHOP

Learn basic image editing fundamentals using Adobe Photoshop!

PRINT DESIGN AND LAYOUT

Learn basic image editing fundamentals using Adobe Photoshop!



SIGN UP! jactech.com.au







Audio noise removal - MaPS **QUICK STREAM**

watchmaps 124 views · 2 years ago Cut and fix audio - MaPS **QUICK STREAM**

watchmaps 57 views • 2 years ago Record in the podcasting booth - MaPS QUICK ...

watchmaps 26 views • 2 years ago

Spe Pro -

watchm 20 views

Adobe Premiere Pro, Bite-sized Basics





Adobe Premiere Pro, Bitesized Basics: Export your...

watchmaps 180 views · 2 years ago



Adobe Premiere Pro, Bitesized Basics: Applying...

watchmaps 83 views • 2 years ago



Adobe Premiere Pro, Bitesized Basics: Quick Titles

watchmaps 67 views • 2 years ago

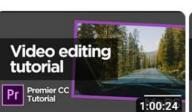


Adobe Premiere Pr sized Basics: Qui

watchmaps 30 views • 2 ve

ONLINE TUTORIALS

Adobe Premiere Pro Video Tutorials



Create a trailer in Adobe



Play all





@watchmaps

Change the length of a

Cut and rearrange your

JACTECH

Journalism and Communication Technology



jactech.com.au



CAMERAS

GEAR






AUDIO RECORDERS

ACCESSORIES

jactech.com.au

FACILITIES

Level 2, Joyce Ackroyd Building (39)







SUPPORT

MAPS IS HERE TO HELP

Learning digital skills can be a learning curve! We're here to support you on the ride.

Email: maps@uq.edu.au

Office: Rm 210, Joyce Ackroyd (39)













Work Experience

- □ All UQ Students can access up to 30 days of Work Experience (not for course credit) Insurance per calendar year.
- ☐ Travel and Placement Insurance is also available for placement activities that are course requirements.
- ☐ School approval is essential prior to undertaking any Placement activity in order to access Insurance.
- ☐ Your program includes internship & field trip courses for credit towards your degree.





Placement & Work Experience Insurance

For further information, please contact:

Sven Fea

SCA Placements Officer

Level 6, Michie Building (i.e.,

Building 9)

Email:

student.commarts@uq.edu.au

Phone: 07 3346 8286





Career opportunities

Career opportunities are found within:

Metropolitan, national and regional newspapers
Commercial radio and television stations
Web and multimedia publications
Specialty interest magazines and allied fields of publishing
Marketing, communication and public relations
National and overseas news organisations
Self-employment as freelance journalists and photojournalists
I United Nations agencies such as the UN, UNESCO, WHO, UNDP UNICEF. etc.

UQ Journalism & Communication Society











Treasurer Kate Parsons



President Jireh Gil Jalipa



Secretary Amber Broomhall



VP Professional Dev. Unity Jackson-Muir



Vice-President Bimini Plesser



VP Social Molly Slattery



PD Officer Jiselle Manning



VP Marketing Lia Russell



Social Officer Isaac Irons





Zahra Elkhaira



Social Officer Stephanie Felesina



WHAT IS JACS?

- □ The UQ Journalism and Communication Society, also known as JACS, is a student-run society.
- □ It was founded in 2006 to meet the professional, academic, and social needs of the Communication and Arts student body.

WHAT DOES JACS DO?

- > It offers support for students.
- > It organises student events (social and professional development).



WHY JOIN JACS?

- > Exclusive and discounted access to events.
- > Great way to make friends.
- > Keep up-to-date with all things Communication & Arts.
- > PRESS PASS.
- > Exclusive deals and discounts to great venues around Brisbane.



HOW DO I GET INVOLVED?

- □ Become a member. Head to the website at uqjacs.com for more information.
- ☐ Come along to our events.
- □ Keep an eye on the Facebook page to stay upto-date with all the events, internship, and networking opportunities.



Important terms explained



Important terms



Your University

Central

Faculty

School



Your Degree

Program

Plan

- Minor
- Major
- Extended major



Your Courses

Course

- Compulsory
- Elective

Unit

ECP

Blackboard



<u>CENTRAL</u> -- Refers to central services that are offered to all UQ students (e.g. Student Services).

<u>FACULTY</u> -- Depending on what you are studying, you may study under one or more faculties – most often you'll study within HASS Faculty.

HASS -- Stands for Humanities and Social Sciences (Faculty).

<u>SCHOOL</u> -- Depending on the major you take, you'll also interact with different schools (i.e., the home of your courses). There are 7 Schools in HASS Faculty.



PROGRAM – We call the overall degree you're studying a program (e.g., BJ).

STUDY PLAN -- Depending on the program, you can choose from three different study plans:

MINOR – A Minor is quite short and gives you a taster of a study area. A minor is made up of 8 units. Double Minor is 16 units.

MAJOR – A Major gives you good depth in a study area.

EXTENDED MAJOR – This is designed to help you do a deep dive into a study area.



COURSES -- You'll enrol in courses in order to start studying at UQ.

Generally, a course is made up of 2 units (i.e., the value of one course) but this sometimes varies.

There are 2 types of courses, namely:

COMPULSORY COURSE -- This means you have to do that course.

ELECTIVE COURSE – This means you can choose from a range of different courses.



<u>ELECTRONIC COURSE PROFILE (ECP)</u> -- Gives you all the information about the specific courses in which you enrol (including readings, learning activities, and assessment).

<u>BLACKBOARD</u> – This is UQ's learning management system where you'll be able to access regular course information and updates.



School Contact





If you need help with anything, contact our School at:

☐ <u>EMAIL</u>: communication-arts@uq.edu.au

□ **PHONE**: (07) 3365 2552

□ <u>WEB</u>: https://communication-arts.uq.edu.au

We'll answer your question or find someone who can.

HASS FACULTY



HASS helps with:

- Course and program advice
- Credit for previous study
- Academic progress
- Graduation checks
- Approval for overseas study

CONTACT: support.my.uq.edu.au/app/ask

PHONE: 07-3365 1333



Get support

HASS Student Administration Team

- Degree questions
- Credit requests
- Academic progress
- Overseas study approval

School Student Administration Team

- Course questions
- Timetables
- Assessment

HASS Student Futures Team

- Extra-curricular opportunities
- Career mentoring and seminars
- Leadership development

UQ Student Services

- Learning assistance
- Disability support
- Counselling
- International student services
- Accommodation
- Multi-faith chaplaincy

Contact

hass.uq.edu.au/contact

Contact

hass.uq.edu.au/your_academic resources

Contact

hass.uq.edu.au/enrichyour-study-experience

Contact

my.uq.edu.au/studentsupport

Important dates



Important dates

January 29 - 9am

My Timetable preferencing closes Semester 1 2024

February 12 - 16

Orientation Week Semester 1 2024

February 19

Classes commence Semester 1 2024

March 1

Last day to add a course or alter enrolment for Semester 1 2024

March 31

"The Census Date"

Last date to **drop** Semester 1 2024 courses or cancel enrolment without **financial** liability

April 30

Last date to **drop** Semester 1 2024 courses or cancel enrolment without **academic penalty**



Course enrolment & tutorial sign-on

- Log into <u>Starting at UQ</u>. Go to mySI-net to enrol in courses.
- Once you are enrolled in a course, you should be able to see if tutorial sign-on is required. If not, this will be covered in your first lecture.
- If you have a problem with signon, email your school admin team.

Textbooks

Wait until Week 1 to work out what textbooks you should get

 Buy: <u>The School Locker</u> or <u>Second-hand Texts &</u> <u>Stationary</u>

• Print: UQ Print

Borrow: <u>UQ Library</u>

Stay Connected








The home of HASS online linktr.ee/uqhasslife















Quick Survey

We really value your feedback as it allows us to improve for the future. Please complete this 3 minute survey.

